





WS Montanaro Better World Fund

31 December 2024

For Professional and Institutional investors only

Open-Ended Investment Company

This is a marketing communication. This is not a contractually binding document. Please refer to the Prospectus of the UCITS and to the KIID and KID and do not base any final investment decision on this communication alone.

5Y

10Y

Launch

Investment Objective and Policy

To achieve capital growth over any five year period, after all costs and charges have been taken, by investing in companies which make a positive impact on society or the environment. To invest at least 60% of the Fund in the shares of small and medium sized companies in Australia, Austria, Belgium, Canada, Denmark, Finland, France, Germany, Greece, Hong Kong, Iceland, Ireland, Israel, Italy, Japan, Luxembourg, Malta, Netherlands, New Zealand, Norway, Portugal, Singapore, Spain, Sweden, Switzerland, Taiwan, United Kingdom and United States, including Real Estate Investment Trusts (REITs); that have a market capitalisation (the total value of the company) which is less than the largest company by value in the MSCI World SMID (Small and Medium) Cap Index. The Fund may also invest up to 40% in larger sized companies. The Investment Manager will invest in companies which, in its opinion, make a positive impact on society or the environment, deriving at least 50% of their revenue from themes which the Investment Manager considers contribute to these impacts, such as (but not limited to) environmental protection, low carbon economy, health care, nutrition, innovative technologies and well-being.

Key Information

Fund Launch January 2020 Waystone Management ACD

(UK) Limited

Depositary **BNY Mellon**

Waystone Management **Transfer Agent**

(UK) Limited

OEIC Legal Status

Domicile UK

Valuation Time Daily 12pm (London) **Dealing Cut-Off Time** Daily 11.59am (London)

Performance

Cumulative Returns 6M 12M YTD 1M **3M**

Accumulation (£)	-7.7%	-3.2%	-4.2%	-5.0%	-7.7%	-29.6%	N/A	N/A	13.7%
MSCI World SMID (£ TR)	11.5%	-4.4%	4.3%	7.9%	11.5%	11.1%	N/A	N/A	48.9%

Calendar Year Returns

	2024	2023	2022	2021	
Accumulation (£)	-7.7%	6.0%	-28.1%	19.6%	
MSCI World SMID (£ TR)	11.5%	9.1%	-8.7%	17.8%	

Fund Facts

Co Fund Manager Mark Rogers Co Fund Manager Adam Montanaro **Fund Specialist** Ed Heaven MSCI World SMID Can Comparator Benchmark

f78 million **Fund Size**

No.of Holdings 48 Median Mkt Cap £5.015 million

3.4%

Cash 1.3% Forecast Yield 25F*

*Calculated as the weighted average forecast yield on the Portfolio.

ESG

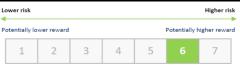
Carbon Intensity 36.1 42,368.1 Water Intensity 16.2 Waste Intensity Fund ESG Score* 6.1

Cumulative Performance Since Inception



Source: Montanaro, Bloomberg. NAV to NAV

Risk & Reward Profile



Accumulation Class

- •This indicator shows how much a fund has risen and fallen in the past, and therefore how much a fund's returns have varied. It is a measure of a fund's volatility. As the fund has less than 5 years price history, this calculation incorporates the volatility of an appropriate benchmark index. The higher a fund's past volatility the higher the number on the scale and the greater the risk that investors in that fund may have made losses as well as aains.
- •The fund has been classed as 6 because its volatility has been measured as above average to high
- •This indicator is based on historical data and may not be a reliable indication of the future risk profile of this fund.
- •The risk and reward profile shown is not augranteed to remain the me and may shift over time. Number 1 on the scale does not mean that a fund is risk free.

Important Information

Past performance is not a reliable indicator of future results. All investments are subject to risk and the value of shares and the income from them can fall as well as rise due to stock market and currency movements. You may not get back as much as you originally invested

For further information please see the Prospectus and Key Investor Information Document (KIID) available on the Link website

Transfer Agent – Contact Waystone Management (UK) Limited Email: investorservices@linkgroup.co.uk Tel: 0345 922 0044

^{*}The Fund ESG Score is the weighted average of Montanaro's proprietary company ESG Checklist scores (0-10; 10 is best).

Top 10 Holdings* Sartorius Stedim Biotech 3.3% Bio Techne 3.3% Veeva 3.2% American Water Works 2.9% 2.8% Bruker **Badger Meter** 2.6% Halma 2.6% Azbil 2.6% Tyler Technologies 2.5% Balchem 2.4% 28.5%

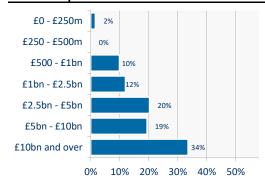
*Source: Montanaro, Bloomberg as at 31/12/24

Portfolio Analysis*

Price / Earnings 25F	26.4
EPS Growth 25F	12.2%
Dividend Growth 25F	5.8%
Return on Equity 25F	14.4%
EV/EBITDA 25F	19.8
EBIT Margin 25F	25.3%
Net Debt/Equity 25F	-0.4%

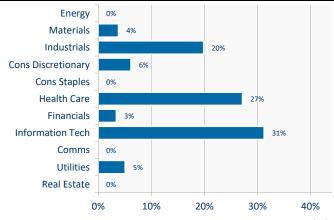
*Source: Montanaro, Factset as at 31/12/24

Market Capitalisation Allocation*



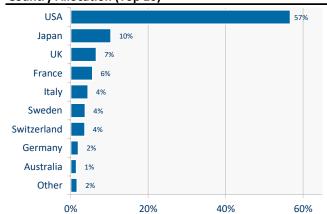
*Source: Montanaro, Bloomberg as at 31/12/24

Sector Allocation*



*Source: Montanaro, Bloomberg as at 31/12/24

Country Allocation (Top 10)*



*Source: Montanaro, Bloomberg as at 31/12/24

Share Class Information

	Ticker	ISIN	SEDOL	Launch	NAV	Ongoing Charge	Annual AMC	Perf Fee	High Water Mark	Initial Charge	Minimum Investment	SRRI
GBP A Accumulation	LFMBWAS LN	GB00BJRCFP12	BJRCFP1	31/01/2020	113.65p	1.00%	0.85%	Nil	N/A	N/A	£1,000	6
GBP B Income	LFMBWBG LN	GB00BMW2NP33	BMW2NP3	27/08/2020	98.57p	0.80%	0.65%	Nil	N/A	N/A	£50m	6

Our Impact Team



Adam Montanaro
Co Fund Manager



Mark Rogers
Co Fund Manager



Ed HeavenHead of Sustainable
Investment



Kate Hewitt ESG & Impact Analyst

Platforms

7IM ♦ AJ Bell ♦ Aviva ♦ FNZ Wealth ♦ Novia ♦ Pershing Nexus ♦ Transact ♦ Zurich ♦ Embark ♦ Ascentric ♦ Hargreaves Lansdown ♦ Allfunds ♦ Fidelity ♦

Nucleus ♦ Old Mutual ♦ James Hay ♦ Raymond James

Important Information

This material is issued monthly by Montanaro Asset Management Limited ("MAM"), the Fund Manager. MAM is authorised and regulated by the Financial Conduct Authority ("FCA") FRN: 183211. Company registration number 03246931. Registered office 53 Threadneedle Street, London, EC2R 8AR. It may not be copied or distributed or otherwise made available to any recipient without the express written consent of MAM.

This material constitutes a financial promotion for the purposes of the Financial Services and Markets Act 2000 (the "Act"). The material included in this report has been prepared by MAM and is intended for informational purposes only. It does not constitute an invitation or offer to subscribe for or purchase shares in the Fund. Such investments can only be made by completing the application forms that accompany the Fund's Prospectus. This material is for Professional and Institutional Investors only; MAM is not authorised to market directly to retail investors. Retail investors should seek independent financial advice before making any investment decisions.

Information and opinions presented in this material have been obtained or derived from sources believed by MAM to be reliable. MAM makes no representation as to their accuracy or completeness.

It is the responsibility of all users of this information to be informed and observe all applicable laws and regulations of any relevant jurisdictions where they reside

