

In 2019, Montanaro Asset Management Limited became a



MONTANARO

NS Montanaro Better World Fund

For Professional and Institutional investors only

This is a marketing communication. This is not a contractually binding document. Please refer to the Prospectus of the UCITS and to the KIID and KID and do not base any final investment decision on this communication alone.

Investment Objective and Policy

To achieve capital growth over any five year period, after all costs and charges have been taken, by investing in companies which make a positive impact on society or the environment. To invest at least 60% of the Fund in the shares of small and medium sized companies in Australia, Austria, Belgium, Canada, Denmark, Finland, France, Germany, Greece, Hong Kong, Iceland, Ireland, Israel, Italy, Japan, Luxembourg, Malta, Netherlands, New Zealand, Norway, Portugal, Singapore, Spain, Sweden, Switzerland, Taiwan, United Kingdom and United States, including Real Estate Investment Trusts (REITs); that have a market capitalisation (the total value of the company) which is less than the largest company by value in the MSCI World SMID (Small and Medium) Cap Index. The Fund may also invest up to 40% in larger sized companies. The Investment Manager will invest in companies which, in its opinion, make a positive impact on society or the environment, deriving at least 50% of their revenue from themes which the Investment Manager considers contribute to these impacts, such as (but not limited to) environmental protection, low carbon economy, health care, nutrition, innovative technologies and well-being.

Performance

Cumulative Returns										
	YTD	1M	3M	6M	12M	3Y	5Y	10Y	Launch	
Accumulation (£)	-1.7%	-4.1%	1.9%	19.5%	2.9%	-12.9%	N/A	N/A	21.0%	
MSCI World SMID (£ TR)	2.5%	-3.8%	4.4%	15.9%	11.7%	8.9%	N/A	N/A	36.9%	

Calendar Year Returns

	2023	2022	2021
Accumulation (£)	6.0%	-28.1%	19.6%
MSCI World SMID (£ TR)	9.1%	-8.7%	17.8%

Cumulative Performance Since Inception



Source: Montanaro, Bloomberg. NAV to NAV

30 April 2024

Open-Ended Investment Company

Key Information						
Fund Launch ACD	January 2020 Waystone Management (UK) Limited					
Depositary	BNY Mellon					
Transfer Agent	Waystone Management (UK) Limited					
Legal Status	OEIC					
Domicile	UK					
Valuation Time Dealing Cut-Off Time	Daily 12pm (London) Daily 11.59am (London)					
Fund Facts						
Fund Manager	Mark Rogers					
Back up Fund Manager	Adam Montanaro					
Fund Specialist	Ed Heaven					
Comparator Benchmark	MSCI World SMID Cap					
Fund Size	£81.3 million					
No.of Holdings	49					
Median Mkt Cap	£4,370 million					
Cash	2.0%					
Forecast Yield 24F*	1.1%					
*Calculated as the weighted av	erage forecast yield on the Portfolio.					

ESG	
Carbon Intensity	25.5
Water Intensity	1,489,268.5
Waste Intensity	17.1
Fund ESG Score*	6.43

The Fund ESG Score is the weighted average of Montanaro's propriet company ESG Checklist scores (0-10: 10 is best).

Risk & Reward Profile

Potentially lower reward Potentially higher rewa							
1	2	3	4	5	6	7	

•This indicator shows how much a fund has risen and fallen in the past, and therefore how much a fund's returns have varied. It is a measure of a fund's volatility. As the fund has less than 5 years price history, this calculation incorporates the volatility of an appropriate benchmark index. The higher a fund's past volatility the higher the number on the scale and the greater the risk that investors in that fund may have made losses as well as aains.

•The fund has been classed as 6 because its volatility has been measured as above average to high.

•This indicator is based on historical data and may not be a reliable indication of the future risk profile of this fund.

•The risk and reward profile shown is not guaranteed to remain the same and may shift over time. Number 1 on the scale does not mean that a fund is risk free.

Important Information

Past performance is not a reliable indicator of future results. All investments are subject to risk and the value of shares and the income from them can fall as well as rise due to stock market and currency movements. You may not get back as much as you originally invested.

For further information please see the Prospectus and Key Investor Information Document (KIID) available on the Link website

Transfer Agent - Contact Waystone Management (UK) Limited Tel: 0345 922 0044 Email: investorservices@linkgroup.co.uk

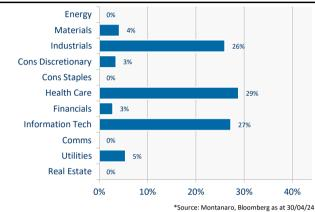
WS Montanaro Better World Fund

Top 10 Holdings*

TOP TO HOIGINGS	
American Water Works	3.3%
Xylem	3.0%
Icon	2.9%
Veeva	2.9%
MSCI	2.8%
Masimo Corp	2.8%
Bruker	2.8%
Balchem	2.8%
Ansys Inc	2.7%
Advanced Drainage Systems	2.7%
	28.6%
	-

*Source: Montanaro, Bloomberg as at 30/04/24

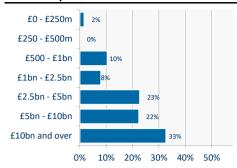
Sector Allocation*



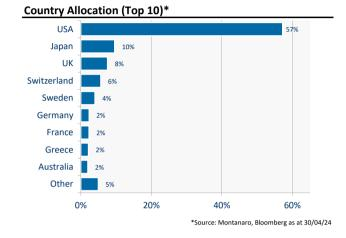
Portfolio Analysis* Price / Earnings 24F 29.4 EPS Growth 24F 3.8% Dividend Growth 24F 5.4% Return on Equity 24F 12.8% EV/EBITDA 24F 22.4 EBIT Margin 24F 22.4% Net Debt/Equity 24F 7.0%

*Source: Montanaro, Factset as at 30/04/24

Market Capitalisation Allocation*



*Source: Montanaro, Bloomberg as at 30/04/24



Share Class Information

	Ticker	ISIN	SEDOL	Launch	NAV	Ongoing Charge	Annual AMC	Perf Fee	High Water Mark	Initial Charge	Minimum Investment	SRRI
GBP A Accumulation	LFMBWAS LN	GB00BJRCFP12	BJRCFP1	31/01/2020	120.98p	1.00%	0.85%	Nil	N/A	N/A	£1,000	6
GBP B Income	LFMBWBG LN	GB00BMW2NP33	BMW2NP3	27/08/2020	104.79p	0.80%	0.65%	Nil	N/A	N/A	£50m	6

Our Impact Team



Adam Montanaro Back up Fund Manager

Platforms



Mark Rogers Fund Manager



Ed Heaven Head of Sustainable Investment



Kate Hewitt ESG & Impact Analyst



Manroop Bal Analyst



Harriet Topham ESG & Impact Analyst

7IM 🔶 AJ Bell 🔶 Aviva 🔶 FNZ Wealth 🔶 Novia 🔶 Pershing Nexus 🌢 Transact 🔶 Zurich 🔶 Embark 🌢 Ascentric 🔶 Hargreaves Lansdown 🔶 Allfunds 🔶 Fidelity 🄶 Nucleus ♦ Old Mutual ♦ James Hay ♦ Raymond James

Important Information

This material is issued monthly by Montanaro Asset Management Limited ("MAM"), the Fund Manager. MAM is authorised and regulated by the Financial Conduct Authority ("FCA") FRN: 183211. Company registration number 03246931. Registered office 53 Threadneedle Street, London, EC2R 8AR. It may not be copied or distributed or otherwise made available to any recipient without the express written consent of MAM.

This material constitutes a financial promotion for the purposes of the Financial Services and Markets Act 2000 (the "Act"). The material included in this report has been prepared by MAM and is intended for informational purposes only. It does not constitute an invitation or offer to subscribe for or purchase shares in the Fund. Such investments can only be made by completing the application forms that accompany the Fund's Prospectus. This material is for Professional and institutional Investors only; MAM is not authorised to market directly to retail investors. Retail investors should seek independent financial advice before making any investment decisions.

Information and opinions presented in this material have been obtained or derived from sources believed by MAM to be reliable. MAM makes no representation as to their accuracy or completeness.

It is the responsibility of all users of this information to be informed and observe all applicable laws and regulations of a ny relevant jurisdictions where they reside.



30 April 2024