

Montanaro Global Select Fund

For Professional and Institutional investors only

31 January 2025

This is a marketing communication. This is not a contractually binding document. Please refer to the Prospectus of the UCITS and to the KIID or KID and do not base any final investment decision on this communication alone.

Fund Objective

To outperform its Benchmark, the MSCI World SMID Cap (Total Return) Index (the "Benchmark"). The Fund will seek to invest at least 60% of its assets in high quality, well-managed small and midcap companies, including Real Estate Investment Trusts ("REITs"), incorporated or domiciled in Australia, Austria, Belgium, Canada, Denmark, Finland, France, Germany, Greece, Hong Kong, Iceland, Ireland, Israel, Italy, Japan, Luxembourg, Malta, Netherlands, New Zealand, Norway, Portugal, Singapore, Spain, Sweden, Switzerland, Taiwan, United Kingdom and United States, listed or traded on an exchange in the aforementioned countries and whose market capitalisation does not exceed that of the largest unadjusted market capitalisation of any of the constituents of the Benchmark at the time of initial investment.

The Fund will be actively managed with a medium term (five years) investment horizon, utilising a bottom-up investment philosophy and a low turnover, buy and hold strategy. The Fund will seek to create a concentrated portfolio of approximately 30 reasonably valued, high-quality companies.

Performance	
-------------	--

Cumulative Returns (€)									
	YTD	1M	3M	6M	12M	3Y	5Y	10Y	Launch
€ A Acc Class	4.0%	4.0%	6.7%	9.6%	18.8%				27.1%
MSCI World SMID Cap (€ TR)	3.5%	3.5%	8.5%	9.4%	21.2%				29.3%

Annual Returns (€)	
	2024
€ A Acc Class	13.5%
MSCI World SMID Cap (€ TR)	16.9%

Cumulative Performance Since Inception



Source: Montanaro, MSCI, Bloomberg. NAV to NAV, unrounded.

Te

MON	TANAR	0

This is a Marketing Communication

Open Ended

Key Information	
Fund Launch	November 2023
Depository Administrator	BNY Mellon
Transfer Agent	BNY Mellon
-	
Legal Status	Irish OEIC
Valuation Time	Daily 4pm Dublin time
Dealing Cut-Off Time	12pm Dublin time
Domicile	Ireland

Fund Facts

Fund Manager	George Cooke					
Backup Fund Manager	Charles Montanaro					
Benchmark	MSCI World SMID					
Fund Size	€45.1 million					
No.of Holdings	30					
Median Mkt Cap	€11,418 million					
Cash	7.6%					
ESG						
Carbon Intensity	23.1					
Water Intensity	n/a					
Waste Intensity	n/a					

Waste Intensityn/aFund ESG Score*6.3

*The Fund ESG Score is the weighted average of Montanaro's proprietary company ESG Checklist scores (0-10; 10 is best).

Risk & Reward Profile

otentially l	ower reward	ł		F	otentially h	igher rewa
1	2	3	4	5	6	7

These numbers rate how the Fund may perform and the risk of losing some or all of your investment. In general the potential for higher returns also implies a higher level of risk. However, the lowest category (1) does not mean a risk free investment.

This risk rating is based on historical data which may not be a reliable indication of the future risks and rewards of the fund. The risk rating of the fund may change over time.

Past performance is not a reliable indicator of future results. All investments are subject to risk and the value of shares and the income from them can fall as well as rise due to stock market and currency movements. You may not get back as much as you originally invested.

For further information please see the What are the Risks section of the Key Information Document (KID).

Jan '25

Important Information

All investments are subject to risk and the value of shares and the income from them can fall as well as rise due to stock market and currency movements. You may not get back as much as you originally invested.

	Custodian, Fund Adr	ministrator and Subscriptions – Contact BNY MELLON	
	Tel: +353 1 900 6140 Fax	k: +353 1 900 6141 Émail: MontanaroTA@bnymellor	1.com
	Montanaro Asset Manageme	ent Limited, 53 Threadneedle Street, London	n, EC2R 8AR
el: 020 7448 8600	Fax: 020 7448 8601	www.montanaro.co.uk	enquiries@montanaro.co.u

Montanaro Global Select Fund

31 January 2025

Top 10 Holdings		Portfolio Analysis
Games Workshop	5.8%	Price / Earnings 25F
MTU Aero Engines	5.5%	EPS Growth 25F
Tyler Technologies	5.1%	Dividend Yield 25F
Ansys Inc	4.5%	Dividend Growth 25F
Sartorius Stedim Biotech	4.5%	Return on Equity 25F
Rollins	4.4%	EV/EBITDA 25F
Adyen	4.0%	EBIT Margin 25F
Trex Company	3.9%	Net Debt/Equity 25F
VZ	3.7%	
Tradeweb Markets	3.5%	
	44.9%	Source: Factset consensus estimates



31.8

13.0%

1.1%

10.3%

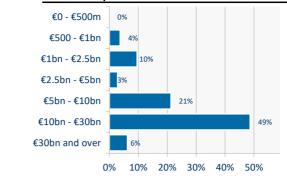
18.3%

32.2%

4.3%

0%

24.1

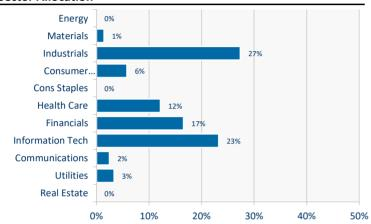


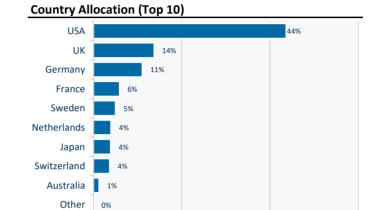
*Source: Montanaro, Bloomberg as at 31/01/25

40%

60%

Sector Allocation





20%

Share Class Information

	Ticker	ISIN	SEDOL	Launch	NAV	Ongoing Charge*	Annual AMC	Perf Fee	High Water Mark	Initial Charge	Minimum Investment	SRI
€ Acc A Class	MONGSEA ID	IE000ZTI69Z2	BS1L579	30/11/2023	€1.271	0.90%	0.75%	N/A	N/A	Nil	N/A	5
€ Acc B Class	MONGSEB ID	IE000TY5NG77	BS1L580	30/11/2023	€1.272	0.70%	0.55%	N/A	N/A	Nil	€75m	5
£ Acc B Class	MONGSGA ID	IE0007HW6LU0	BMWCC67	16/09/2024	£1.084	0.70%	0.55%	N/A	N/A	Nil	£75m	5

 \ast The Ongoing Charge is capped at 0.90% for the A Class and 0.70% for the B classes.

Important Information

This material is issued monthly by Montanaro Asset Management Limited ("MAM"), the Fund Manager. MAM is authorised and regulated by the Financial Conduct Authority ("FCA") FRN: 183211. Company registration number 03246931. Registered office 53 Threadneedle Street, London, EC2R 8AR. It may not be copied or distributed or otherwise made available to any recipient without the express written consent of MAM.

This material constitutes a financial promotion for the purposes of the Financial Services and Markets Act 2000 (the "Act"). The material included in this report has been prepared by MAM and is intended for informational purposes only. It does not constitute an invitation or offer to subscribe for or purchase shares in the Fund. Such investments can only be made by completing the application forms that accompany the Fund's Prospectus. This material is for Professional and Institutional Investors only; MAM is not authorised to market directly to retail investors. Retail investors should seek independent financial advice before making any investment decisions.

Information and opinions presented in this material have been obtained or derived from sources believed by MAM to be reliable. MAM makes no representation as to their accuracy or completeness.

It is the responsibility of all users of this information to be informed and observe all applicable laws and regulations of any relevant jurisdictions where they reside.

