



# **Montanaro Global Innovation Fund**

This is a Marketing Communication

## For Professional and Institutional investors only

#### 30 June 2022 **Open Ended** This is a marketing communication. This is not a contractually binding document. Please refer to the Prospectus of the UCITS and to the KIID and do not base any final investment decision on this communication alone.

### **Fund Objective**

To outperform its Benchmark, the MSCI World SMID Cap (Total Return) Index (the "Benchmark"). The Fund shall invest primarily in Small and MidCap companies quoted in global markets with market capitalisation not exceeding that of the largest unadjusted market capitalisation of any of the constituents of the Benchmark at the time of initial investment; and that are leaders in technological innovation; benefit from new technologies and innovation; develop products, processes or services that will provide or benefit from technological advances and improvements throughout the world.

## **Performance**

	Returns	

	YTD	1M	3M	6M	12M	3Y	5Y	10Y	Launch
Accumulation A Class (£ TR)	-33.6%	-6.6%	-19.2%	-33.6%	-26.6%				-26.6%
MSCI World SMID Cap (£ TR)†	-13.7%	-6.6%	-10.1%	-13.7%	-9.5%				-9.5%

#### Rolling Returns (€)

	YTD	1M	3M	6M	12M	3Y	5Y	10Y	Launch
Accumulation A Class (€ TR)	-35.2%	-7.7%	-20.7%	-35.2%	-26.2%				-26.2%
MSCI World SMID Cap (€ TR)†	-15.8%	-7.8%	-11.7%	-15.8%	-9.7%				-9.7%

#### **Key Information**

Fund Launch	June 2021*
Depository	<b>BNY Mellon</b>
Administrator	BNY Mellon

**Transfer Agent BNY Mellon** 

Irish OFIC **Legal Status** 

Valuation Time Daily 4pm Dublin time **Dealing Cut-Off Time** 12pm Dublin time

**Domicile** Ireland

#### **Fund Facts**

Co Fund Manager Guido Dacie-Lombardo Co Fund Manager George Cook **Backup Fund Manager Charles Montanaro** Benchmark MSCI World SMid (Net TR)

**Fund Size** £10 million **No.of Holdings** 55

£1,635 million Median Mkt Cap

Cash 3.6%

#### **ESG**

**Carbon Intensity** 25.2 **Water Intensity** n/a Waste Intensity n/a Fund ESG Score\* 6.12

## **Cumulative Performance Since Inception**



Source: Montanaro, MSCI, Bloomberg. NAV to NAV, unrounded.

## **Risk & Reward Profile**



£ Accumulation Class

These numbers rate how the Fund may perform and the risk of losing some or all of your investment. In general the potential for higher returns also implies a higher level of risk. However, the lowest category (1) does not mean a risk free investment.

This risk rating is based on historical data which may not be a reliable indication of the future risks and rewards of the fund. The risk rating of the fund may change over time.

Past performance is not a reliable indicator of future results. All investments are subject to risk and the value of shares and the income from them can fall as well as rise due to stock market and currency movements. You may not get back as much as you originally invested.

Jun '22 For further information please see the Risk and Reward section of the Key Investor Information Document (KIID)

## **Important Information**

All investments are subject to risk and the value of shares and the income from them can fall as well as rise due to stock market and currency movements. You may not get back as much as you originally invested.

Custodian, Fund Administrator and Subscriptions – Contact BNY MELLON Tel: +353 1 900 6140 Fax: +353 1 900 6141 Émail: MontanaroTA@bnymellon.com

Tel: 020 7448 8600

www.montanaro.co.uk

<sup>\*</sup>The Fund ESG Score is the weighted average of Montanaro's proprietary company ESG Checklist scores (0-10; 10 is best).

<sup>\*</sup> There was a change of strategy, benchmark and name change for the sub-fund as reflected in the prospectus dated 29th June 2021. Performance history shown is therefore from this point. Prior to the change, the sub-fund was called the Montanaro Select Fund, which was launched on the 1st July 2016 and had the MSCI Europe SmallCap index as the benchmark

Top 10 Holdings	
Solaredge Technologies	3.7%
Sitime	3.5%
Sartorius Stedim Biotech	3.2%
Fortnox	2.9%
Entegris	2.8%
Transmedics	2.8%
Ansys Inc	2.7%
TechTarget	2.7%
Paycom Software	2.6%
Adyen	2.5%
	29.5%

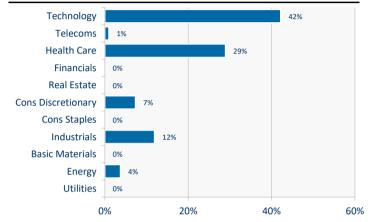
Risk Analysis
Insufficient data available for Risk Analysis

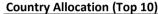
Note: risk statistics over	three years,	£ Accumulation	Class

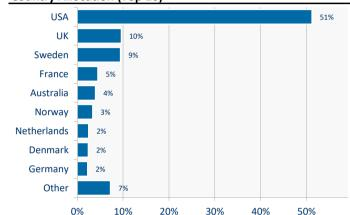
Portfolio Analysis	
Price / Earnings 23F	28.9
EPS Growth 23F	19.5%
Dividend Yield 23F	0.4%
Dividend Growth 23F	9.1%
Return on Equity 23F	18.2%
EV/EBITDA 23F	22.4
EBIT Margin 23F	21.8%
Net Debt/Equity 23F	-31.6%

Source: Factset consensus estimates

#### **Sector Allocation**







## **Share Class Information**

	Ticker	ISIN	SEDOL	Launch	NAV	Ongoing Charge Cap	Annual AMC	Perf Fee	High Water Mark	Initial Charge	Minimum Investment	SRRI
£ Accumulation A Class	MOEMCSA ID	IE000R1M0UY6	BKP5JL3	30/06/2021	73.4p	0.8%†	0.25%†	Nil until 31 Dec 2022	110.6p	Nil	N/A	6
€ Accumulation A Class	MOEMCEA ID	IE000IGWKGQ4	BKP5JK2	30/06/2021	€0.738	0.8%†	0.25%†	Nil until 31 Dec 2022	€1.14	Nil	N/A	6
£ Accumulation B Class	MOEMCSD ID	IE00BD37Z928	BD37Z92	30/06/2021*	158.9p	1%†	0.25%†	Nil	Nil	Nil	N/A	6
€ Accumulation B Class	MOEMCED ID	IE00BD37Z811	BD37Z81	30/06/2021*	€1.552	1%†	0.25%†	Nil	Nil	Nil	N/A	6

**Performance Fee** From 1 January 2023 for the A classes: 10% (+VAT) of the amount by which the net asset value exceeds the higher of the High Water Mark or the return on the Benchmark (please see the prospectus for further information).

### **Important Information**

This material is issued monthly by Montanaro Asset Management Limited ("MAM"), the Fund Manager. MAM is authorised and regulated by the Financial Conduct Authority ("FCA") FRN: 183211. Company registration number 03246931. Registered office 53 Threadneedle Street, London, EC2R 8AR. It may not be copied or distributed or otherwise made available to any recipient without the express written consent of MAM.

This material constitutes a financial promotion for the purposes of the Financial Services and Markets Act 2000 (the "Act"). The material included in this report has been prepared by MAM and is intended for informational purposes only. It does not constitute an invitation or offer to subscribe for or purchase shares in the Fund. Such investments can only be made by completing the application forms that accompany the Fund's Prospectus. This material is for Professional and Institutional Investors only; MAM is not authorised to market directly to retail investors. Retail investors should seek independent financial advice before making any investment decisions.

Information and opinions presented in this material have been obtained or derived from sources believed by MAM to be reliable. MAM makes no representation as to their accuracy or completeness.

It is the responsibility of all users of this information to be informed and observe all applicable laws and regulations of any relevant jurisdictions where they reside.



<sup>\*</sup> There was a change of strategy and name change for the sub-fund as reflected in the prospectus dated 29th June 2021. Performance history shown is therefore from this point. Prior to the change, the sub-fund was called the Montanaro Select Fund, which was launched on the 1st July 2016.

<sup>†</sup> The management fee shown is subject to an offer period that expires on 31st December 2022. After this point this will revert to the full management fee of 0.55% for the A classes and 0.75% for the B classes, however the ongoing costs of the fund will remain capped as shown.