



Montanaro Global Innovation Fund

This is a Marketing Communication

For Professional and Institutional investors only 31 July 2024

Open Ended

This is a marketing communication. This is not a contractually binding document. Please refer to the Prospectus of the UCITS and to the KIID or KID and do not base any final investment decision on this communication alone.

Fund Objective

To outperform its Benchmark, the MSCI World SMID Cap (Total Return) Index (the "Benchmark"). The Fund shall invest primarily in Small and MidCap companies quoted in global markets with market capitalisation not exceeding that of the largest unadjusted market capitalisation of any of the constituents of the Benchmark at the time of initial investment; and that are leaders in technological innovation; benefit from new technologies and innovation; develop products, processes or services that will provide or benefit from technological advances and improvements throughout the world.

Key Information

Fund Launch	June 2021*
Depository	BNY Mellon
Δdministrator	RNV Mellon

Transfer Agent BNY Mellon

Irish OFIC **Legal Status**

Valuation Time Daily 4pm Dublin time **Dealing Cut-Off Time** 12pm Dublin time

Domicile Ireland

Performance

Cumulative Returns (£)

	YTD	1M	3M	6M	12M	3Y	5Y	10Y	Launch*
Accumulation A Class (£ TR)	4.5%	-0.6%	4.8%	6.5%	-2.8%	-23.3%			-21.3%
MSCI World SMID Cap (£ TR)*	7.5%	3.9%	4.8%	9.4%	11.4%	12.6%			12.2%

Fund Facts

Co Fund Manager Guido Dacie-Lombardo Co Fund Manager Adam Montanaro

Renchmark MSCI World SMid (Net TR)

Fund Size £9 million **No.of Holdings**

£4,152 million Median Mkt Cap

Cash 2.6%

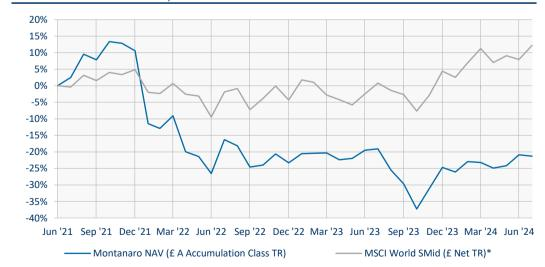
Cumulative Returns (€)

	YTD	1M	3M	6M	12M	3Y	5Y	10Y	Launch*
Accumulation A Class (€ TR)	7.5%	0.1%	6.2%	7.8%	-1.1%	-21.8%			-19.2%
MSCI World SMID Cap (€ TR)*	10.5%	4.6%	6.3%	10.8%	13.3%	14.0%			14.4%

ESG

Carbon Intensity 13.8 **Water Intensity** 305.7 Waste Intensity n/a Fund ESG Score* 6.3

Cumulative Performance Since Inception



Source: Montanaro, MSCI, Bloomberg. NAV to NAV, unrounded

Risk & Reward Profile



£ Accumulation Class

These numbers rate how the Fund may perform and the risk of losing some or all of your investment. In general the potential for higher returns also implies a higher level of risk. However, the lowest category (1) does not mean a risk free investment.

This risk rating is based on historical data which may not be a reliable indication of the future risks and rewards of the fund. The risk rating of the fund may change over time.

Past performance is not a reliable indicator of future results. All investments are subject to risk and the value of shares and the income from them can fall as well as rise due to stock market and currency movements. You may not get back as much as you originally invested.

For further information please see the Risk and Reward section of the Key Investor Information Document (KIID)

Important Information

All investments are subject to risk and the value of shares and the currency movements. You may not get back as much as you originally

Custodian, Fund Administrator and Subscriptions – Contact BNY MELLON Tel: +353 1 900 6140 Fax: +353 1 900 6141 Émail: MontanaroTA@bnymellon.com

Tel: 020 7448 8600 Fax: 020 7448 8601 enquiries@montanaro.co.uk

^{*}The Fund ESG Score is the weighted average of Montanaro's proprietary company ESG Checklist scores (0-10; 10 is best).

^{*} There was a change of strategy, benchmark and name change for the sub-fund as reflected in the prospectus dated 29th June 2021. Performance history shown is therefore from this point. Prior to the change, the sub-fund was called the Montanaro Select Fund, which was launched on the 1st July 2016 and had the MSCI Europe SmallCap index as the benchmark

Top 10 Holdings	
Tyler Technologies	4.4%
Technology One	3.6%
Bentley Systems	3.3%
Entegris	3.2%
Kinaxis	3.0%
Transmedics	3.0%
Reply	3.0%
Cognex Corp	3.0%
Badger Meter	2.6%
Fortnox	2.6%
	31.7%

Risk Analysis			
	Fund	Index	
Jensen's Alpha (annual)	-13.2%		
Beta	1.32	1.00	
Standard Deviation	22.3%	13.8%	
Sharpe Ratio	-0.48	0.16	
Tracking Error	13.5%		

-1.02

98.3%

Note: ris	k statistics o	ver three	years, £	Accumulation	Class

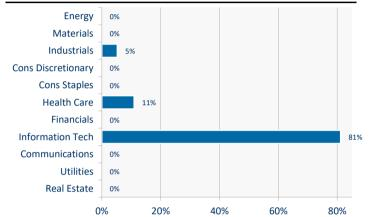
Information Ratio

Active Share

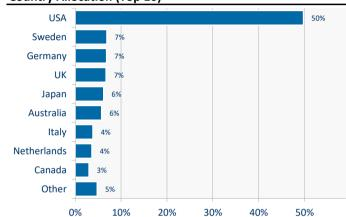
Price / Earnings 25F	31.9
EPS Growth 25F	21.4%
Dividend Yield 25F	0.9%
Dividend Growth 25F	13.4%
Return on Equity 25F	16.9%
EV/EBITDA 25F	24.3
EBIT Margin 25F	23.5%
Net Debt/Equity 25F	-25.0%

Source: Factset consensus estimates

Sector Allocation



Country Allocation (Top 10)



Share Class Information

	Ticker	ISIN	SEDOL	Launch	NAV	Ongoing Charge Cap	Annual AMC	Perf Fee	High Water Mark	Initial Charge	Minimum Investment	SRRI
£ Accumulation A Class	MOEMCSA ID	IE000R1M0UY6	BKP5JL3	30/06/2021	78.7p	0.8%	0.55%	As below	110.6p	Nil	N/A	6
€ Accumulation A Class	MOEMCEA ID	IE000IGWKGQ4	BKP5JK2	30/06/2021	€0.808	0.8%	0.55%	As below	€1.14	Nil	N/A	6
£ Accumulation B Class	MOEMCSD ID	IE00BD37Z928	BD37Z92	30/06/2021*	169.7p	1%	0.75%	Nil	Nil	Nil	N/A	6
€ Accumulation B Class	MOEMCED ID	IE00BD37Z811	BD37Z81	30/06/2021*	€1.694	1%	0.75%	Nil	Nil	Nil	N/A	6

Performance Fee From 1 January 2023 for the A classes: 10% (+VAT) of the amount by which the net asset value exceeds the higher of the High Water Mark or the return on the Benchmark (please see the prospectus for further information).

Platforms

Aegon ♦ AJ Bell ♦ Aviva ♦ Hargreaves ♦ Nucleus ♦ Pershing Nexus ♦ Raymond James

Important Information

This material is issued monthly by Montanaro Asset Management Limited ("MAM"), the Fund Manager. MAM is authorised and regulated by the Financial Conduct Authority ("FCA") FRN: 183211. Company registration number 03246931. Registered office 53 Threadneedle Street, London, EC2R 8AR. It may not be copied or distributed or otherwise made available to any recipient without the express written consent of MAM.

This material constitutes a financial promotion for the purposes of the Financial Services and Markets Act 2000 (the "Act"). The material included in this report has been prepared by MAM and is intended for informational purposes only. It does not constitute an invitation or offer to subscribe for or purchase shares in the Fund. Such investments can only be made by completing the application forms that accompany the Fund's Prospectus. This material is for Professional and Institutional Investors only; MAM is not authorised to market directly to retail investors. Retail investors should seek independent financial advice before making any investment decisions.

Information and opinions presented in this material have been obtained or derived from sources believed by MAM to be reliable. MAM makes no representation as to their accuracy or completeness.

It is the responsibility of all users of this information to be informed and observe all applicable laws and regulations of any relevant jurisdictions where they reside.



^{*} There was a change of strategy and name change for the sub-fund as reflected in the prospectus dated 29th June 2021. Performance history shown is therefore from this point. Prior to the change, the sub-fund was called the Montanaro Select Fund, which was launched on the 1st July 2016.